



Model MKT 720 | Dynamic climate chambers for rapid temperature changes with extended low temperature range

Temperature ranges between -70 °C and 180 °C, with the added benefit of natural simulation, are what make the BINDER MKT series so unique. At the same time, this environmental simulation chamber fulfills the very highest precision and performance requirements for cyclical temperature tests.

BENEFITS

- Homogeneous climate conditions thanks to APT.line[™] technology
- Comprehensive programming and data acquisition
- · Large heated viewing window



Model 720



Model 720

IMPORTANT FEATURES

- Temperature range: -70 °C to +180 °C
- 4 zero-voltage relay contacts
- APT.line[™] preheating chamber technology
- Programmable condensation protection for test material
- Heated viewing window with LED interior lighting
- BINDER Multi Management Software APT-COM™ Basic Edition
- Troubleshooting system with visual and audible alarms
- · Intuitive touchscreen controller with time-segment and real-time programming · Inner chamber made of stainless steel
- Internal data logger, measured values can be read out in open format via USB CFC-free refrigerants R-452A and R-23
- 2 access ports with silicone plugs: 80 mm, left and right
- Class 2 independent adjustable temperature safety device (DIN 12880) with visual alarm

- 4 castors, two with brakes
- Computer interface: Ethernet
- Adjustable ramp function
- Integrated chart recorder
- Real-time clock
- Door heating
- 1 stainless steel rack

- Cooling with cascade compressor cooling unit

ORDERING INFORMATION

Interior volume [L]	Power supply - unit fuse	Plug*	Version	Model version	ArtNo.
Model MKT 720					
	400 V 3~/N/PE 50 Hz -32,0 A	CEE 32 / 6 H plug 5- pin	Standard	MKT720-400V	9020-0387
734	480 V 3~ 60 Hz -32,0 A	CEE 32 / 6 H plug 5- pin	with voltage and frequency converter	MKT720-480V-C	9020-0365



TECHNICAL DATA

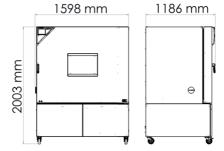
TECHNICAL DATA		
Data		
Designation	MKT720-400V	MKT720-480V-C
Article Number	9020-0387	9020-0365
Option model	Standard	with voltage and frequency converter
Performance Data Temperature		
Temperature range	-70180 ℃	-70180 ℃
Temperature uniformity dependent on set value	0.1. 2.0 ± K	0.1. 2.0 ± K
Temperature fluctuation dependent on set value	0.1. 0.5 ± K	0.1. 0.5 ± K
Average heating-up rate according to IEC 60068-3-5	4.5 K/min	4.5 K/min
Cooling down time from 180°C to -70°C	120 min	120 min
Average cooling down time according to IEC 60068-3-5	4.0 K/min	4.0 K/min
Electrical data		
Rated Voltage	400 V	480 V
Power frequency	50 Hz	60 Hz
Nominal power	13 kW	13 kW
Unit fuse	32,0 A	32,0 A
Phase (Nominal voltage)	3~/N/PE	3~
Dimensions and weights		
Interior volume	734 L	734 L
Net weight of the unit (empty)	610 kg	610 kg
Load per rack	40 kg	40 kg
Permitted load	160 kg	160 kg
Wall clearance back	300 mm	300 mm
Wall clearance sidewise	200 mm	200 mm
Housing dimensions not incl. fittings and connections		
Width net	1,580 mm	1,580 mm
Height net	2,005 mm	2,005 mm
Depth net	1,140 mm	1,140 mm
Internal Dimensions		
Interior width	1,200 mm	1,200 mm



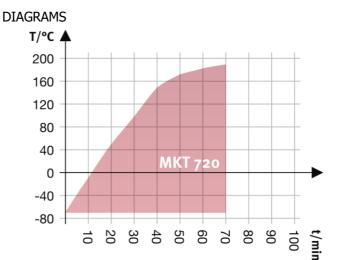
Interior height	1,020 mm	1,020 mm
Interior depth	600 mm	600 mm
Unit doors	1	1
Environment-specific data		
Sound-pressure level	65 dB(A)	67 dB(A)
Energy consumption at 20°C	1,900 Wh/h	1,900 Wh/h
Fixtures		
Number of shelves (std./max.)	1/11	1/11

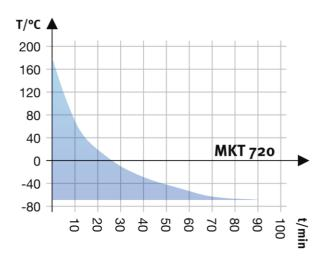
All technical data is specified for unloaded units with standard equipment at an ambient temperature of $\pm 2^{\circ}$ C $\pm 3^{\circ}$ C and a power supply voltage fluctuation of $\pm 10^{\circ}$ %. The temperature data is determined in accordance to BINDER factory standard following DIN 12880, observing the recommended wall clearances of 10 % of the height, width, and depth of the inner chamber. Technical data refers to 100 % fan speed. All indications are average values, typical for units produced in series. We reserve the right to change technical specifications at any time.

DIMENSIONS Incl. fittings and connections [mm]



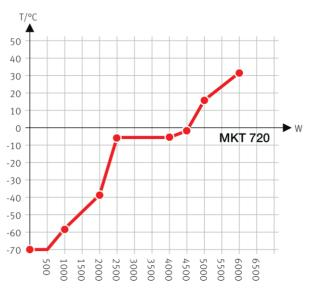






Heating up rate

Cooling down rate



Heat compensation with a set value of -70°C

Heat compensation chart

OPTIONS

Designation	Description	MKT 720	*	ArtNo.
Access port with silicone plug	left			
	30 mm	•	01	8012-1324
	50 mm	•	01	8012-1330
	80 mm	•	01	8012-1336
	100 mm	•	01	8012-1544
	125 mm	•	01	8012-1353
	right			



Designation	Description	MKT 720	*	ArtNo.
	30 mm	•	01	8012-1321
	50 mm	•	01	8012-1327
	80 mm	•	01	8012-1333
	100 mm	•	01	8012-1541
	125 mm	•	01	8012-1350
	top			
	80 mm	•	01	8012-1538
	100 mm	•	01	8012-1532
	125 mm	•	01	8012-1535
nalog output 4-20 mA	for temperature values (output not adjustable)	•	-	8012-1785
alibration certificate, xpanded	for temperature; for extending the measurement in center of chamber to include another test temperature	•	-	8012-1125
	for temperature, measurement in center of chamber at specified temperature	•	-	8012-1144
alibration certificate,	temperature measurement incl. certificate, 9 measuring points at specified temperature	•	-	8012-1561
emperature	temperature measurement incl. certificate, 15- 18 measuring points at specified temperature	•	-	8012-1582
	temperature measurement incl. certificate and 27 measuring points at specified temperature	•	-	8012-1603
ompressed air connection	for the connection to an existing pressurized air network	•	-	8012-1800
oor lock	lockable door handle	•	-	8012-1784
ry-air purge	uncontrolled, incl. connection; for preventing condensation	•	-	8012-1868
otch-type access port	notch-type access port in door, 100 x 35 mm	•	-	8012-1858
t 100 temperature sensor	additional flexible Pt 100, interior, for displaying the temperature on the unit display	•	-	8012-1790
S 485 interface, 2-wire	Additional serial interface can be used parallel to Ethernet, for Multi Management Software APT-COM™	•	-	8012-1770
emperature safety device class	with visual alarm (ענט 1288ט)	•	-	8012-1/94

ACCESSORIES

Designation	Description	MKT 720	*	ArtNo.
APT-COM™ 4 GLP-Edition	for working under GLP-compliant conditions. Measured values are documented in a tamper-proof way in line with the requirements of FDA Regulation 21 CFR 11.			
	version 4, GLP edition	•	_	9053-0042



Designation	Description		MKT 720	*	ArtNo.
APT-COM™ 4 PROFESSIONAL- Edition	convenient unit ar to 100 units.	nd user management built on the BASIC edition. Suitable for networking up			
Luition	version 4, PROF	ESSIONAL edition	•	_	9053-0040
pH-neutral detergent	concentrated, for	gentle remove of residual contaminants; 1 kg	•	-	8012-2250
	according to custo	ents – supporting documents for validation performed by customers, omer requirements, PQ section added to qualification folder IQ/OQ ; erature, CO_2 , O_2 – or pressure, depending on unit			
	Digital in PDF fo	rmat	•	-	7057-0005
Our l'English and a suppose to	Hard copy inside	e folder	•	-	7007-0005
Qualification documents	of: IQ/OQ checkli	s – supporting documents for validation performed by customers, consisting ists incl. calibration guide and comprehensive unit documentation; erature, CO ₂ , O ₂ , pressure, depending on unit			
	Digital in PDF fo	rmat	•	-	7057-0001
	Hard copy inside	e folder	•	-	7007-0001
Rack	stainless steel		•	-	8012-2054
Rack, reinforced	stainless steel, wit	th fasteners (1 set of 4)	•	-	8012-0684
Rack accessories	fasteners (1 set of	f 4) for additional security of racks	•	-	8012-2280
	RS 422 cable set a distributor	and RS 485 / RS 422 interface converter for connection to 10-way plug			
RS 485 / RS 422 interface converter	115 V option mod	- del	•	-	8012-0599
	230 V option mo	odel	•	-	8012-0589
Shelf, perforated	Stainless steel		•	-	8012-2253
ERVICES					
Designation		Description		*	ArtNo.
Calibration services					
Calibration coefficate temperation	ro	Calibration of one (1) test temperature specified by the user in center of chamb including certificate	er,	-	DL30-0130
Calibration certificate, temperature		Extension of calibration of one (1) additional test temperature specified by the user in the center of the usable space, including certificate		_	DL30-0102
Temperature measurement, 9 measuring points		Temperature measurement with 9 measuring points with a set value specified the user, including certificate	by	_	DL30-0109
Temperature measurement, 18 measuring point		Temperature measurement with 18 measuring points with a set value specified the user, including certificate	by	_	DL30-0118
Temperature measurement, 27 measuring points		Temperature measurement with 27 measuring points with a set value specified the user, including certificate	by	_	DL30-0127



Designation	Description	*	ArtNo.
Installation services			
Unit commissioning	Connect the unit to the customer-side connections (electricity, water, wastewater, gas), basic functions check, brief operating instructions. (excl.: unpacking, setup, controller instructions, programming, installation work)	-	DL10-0300
Unit instructions	Instruction regarding operating principle and basic functions of the unit, operation of the control electronics including programming	-	DL10-0700
Maintenance contracts			
BRONZE 3-year maintenance contract	Maintenance service as contractually agreed, visual inspection of mechanical and electrical components, check of control response, 20% discount on spare parts	_	DL20-0710
GOLD 3-year maintenance contract	Maintenance service as contractually agreed, visual inspection of mechanical and electrical components, check of control response, 20% discount on spare parts, testing of all key functions, replacement of wear parts, calibration of one temperature/humidity/pressure value, including certificate	-	DL20-0930
SILVER 3-year maintenance contract	Maintenance service as contractually agreed, visual inspection of mechanical and electrical components, check of control response, 20% discount on spare parts, testing of all key functions, calibration of one test temperature specified by the user in the center of the usable space, without certificate	-	DL20-0830
Maintenance services			
Leakage test	Testing and logging of the leak-tightness of systems containing hydrofluorocarbons in accordance with Regulation EC842/2006, incl. test book	-	DL00-0034
Maintenance	One-off maintenance service in accordance with maintenance schedule. Visual inspection of mechanical and electrical components, testing of all key functions. Calibration of a test temperature specified by the user in center of usable space without certificate	-	DL20-0607
Validation services			
Execution of IQ/OQ	Execution of IQ/OQ in accordance with qualification folder	-	DL41-0200
Execution of IQ/OQ/PQ	Execution of IQ/OQ/PQ in accordance with qualification folder	-	DL44-0500
Warranty service			
1-year warranty extension	The warranty is extended by 1 year from the delivery date, wear parts are excluded	-	DL50-0040
	·		

BINDER Best conditions for your success

NOTES

On Condensation may occur in the area around the access port. Access ports may be placed in custom locations for an additional charge.

BINDER GmbH Tuttlingen, Germany TEL +49 7462 2005 0 info@binder-world.com www.binder-world.com BINDER Inc. Bohemia, NY, USA TEL +1 631 224 4340 usa@binder-world.com www.binder-world.us BINDER Environmental Testing Equipment (Shanghai) Co., Ltd. Shanghai, P.R. China TEL +86 21 685 808 25 china@binder-world.com www.binder-world.com

BINDER Asia Pacific (Hong Kong) Ltd. Kowloon, Hong Kong, P.R. China TEL +852 39070500 asia@binder-world.com www.binder-world.com